

Intro to Printmaking

AN EXPLORATION OF TOOLS, TYPES OF PRINTS, PROCESSES, AND METHODS

Mubeen Ahmed MFA M.Phil. (Printmaking) Punjab University Lecturer (Visiting) Sargodha University

Chauvet Cave, 28,000 BCE



- ▶ Print making goes all the way back to Caves found in France and Spain, where ancient civilizations used it as communication or markers.
- ► This is an example of a stencil. It is created by blowing pulverized pigment around the hand.

Today Printing is used for many, many things!

- ▶ Newspapers, Books, Magazines, and Texts
- ► Fabric, T-shirts, Bags, Clothing accessories
- Advertisements and labels
- ► AND in ART everywhere!

▶ Let's go over some of the tools and vocabulary

Printing Ink

▶ Pigment based material. Ink is usually thicker than paint and dries slowly.



Brayer



A small hand-held rubber roller used to spread ink evenly on a surface for printing.

BenchHook

A metal plate with a raised edge on each end to hold woodcut or linocut in place on table while cutting



Gouge



A tool for clearing non-image areas from a block of wood or linoleum.

MonoPrint



A print pulled in an edition of one. It is a one of a kind and can not be recreated.

Collograph




A print made from an image that was built up using objects or materials.

Screen Print

Forcing ink through a stencil made on woven mesh.



Intaglio



Printing the areas where ink is in the crevices, by wiping away the top layer.

Relief Printing

Making prints by creating a raised design on a flat surface where ink is pressed onto paper.




Swiss Playing Cards. 1745



The Great Wave



Day and Night



Love, 1067 Robert Indiana



Campbell's Soup Can




MonoPrints- Mr. Wilson





Intaglio-Mr.. Wilson





BlockPrint



Collograph- Mr. Wilson







Thank You