NASA Technical Memorandum 81350 BIVARIATE NORMAL CONDITIONAL AND RECTANGULAR PROBABILITIES: A COMPUTER PROGRAM WITH APPLICATIONS Ram Swaroop, James D. Brownlow, George R. Ashworth and William R. Winter May 1980



NASA Technical Memorandum 81350

BIVARIATE NORMAL CONDITIONAL AND RECTANGULAR PROBABILITIES: A COMPUTER PROGRAM WITH APPLICATIONS

Ram Swaroop, James D. Brownlow and George R. Ashworth System Development Corporation Edwards, California

and

William R. Winter NASA Dryden Flight Research Center Edwards, California



INTRODUCTION

In applications involving univariate data where estimates and confidence intervals are required, the normal distribution is commonly employed. This distribution is mainly utilized because the probabilities under a normal curve are readily available. In contrast, use of multivariate probabilities in p-variate normal data are less frequent, primarily because probabilities for the multivariate normal case are generally not available. Except for very special cases, the probabilities for sections of p-dimensional space require extensive computations, since the canonical multivariate normal density changes with every change in correlation coefficient parameters. Even the probability computation in the bivariate normal case (p = 2) with only one value for the correlation coefficient over arbitrary sections of the (x, y) plane is not easy. Probability computations, therefore, in p > 2 dimensions are correspondingly much more difficult. (Ref. 1)

In many applications, problems are posed which not only require the probabilities over a section of p-dimensional space, but also the conditional probabilities of r (r < p) variables when the remaining (p - r) variables are either fixed, or are within designated intervals. For example, in aircraft target tracking studies, it is of interest to know the probability of X deviations from the target when Y deviations are considered within designated bounds. In aircraft performance studies it is important to know the distribution of the pilot's cardiac R-R intervals either under an assigned difficult aircraft maneuver or under the dynamic flight conditions.

The results on conditional and marginal distributions of r variables when the (p-r) remaining variables assume fixed values are well established. (Ref. 1) Similar results, when the remaining (p-r) variables assume values within specified ranges involve complexities and are discussed in this report.

In this study, results on bivariate normal distributions (p = 2) are reviewed. Various derivations and properties of bivariate normal conditional probabilities are derived. A computer program for conditional probabilities for all assigned values is included. From conditional and marginal probabilities, the rectangle probabilities are then obtained. Examples are presented to illustrate the use of the program. The program listing is appended to this report.

SYMBOLS

A_y	lateral acceleration vertical acceleration				
$A_{\mathbf{z}}$					
C	a constant with fixed numerical value				
exp(x)	exponential function at x				

```
F(s)
                 conditional distribution of X at X = s Given Y is
                 in interval (a, b)
f(u, v)
                 general bivariate normal density
f(x), f(y)
                 standard normal densities
f(x, y)
                  standard bivariate normal density at X = x, Y = y
f(x|a<Y<b)
                 conditional density of X at X = x given Y is in
                  interval (a, b)
                 conditional density of X at X = x given Y = y
f(x|Y=y)
f(x|Y<t, \rho<0)
                 conditional density of X at X = x given Y is less
                 than t and correlation is negative
f(x|Y>-t, \rho>0)
                 conditional density of X at X = x given Y is greater
                 than -t and correlation coefficient \rho is positive
                 double integral with two arguments s and t with a
G_{\alpha}(s, t)
                  fixed value of correlation coefficient p
g_{+}(x)
                  conditional density of X at X = x given Y is in
                  interval (-t, t)
g_{t}(x|\rho>0)
                 conditional density of X at X = x when correlation
                  coefficient \rho is positive and Y is in interval (-t, t)
                 conditional density of X at X = x when correlation
g_{\downarrow}(x|\rho<0)
                  coefficient p is negative and Y is in interval (-t, t)
p, r
                  dimension of multivariate data or distribution
                  probability that variable Y is in interval (a, b)
Pr[a<Y<b]
                 joint probability that variable X is in interval (c, d)
Pr[c<X<d, a<Y<b]
                  and variable Y is in interval
                                                  (a, b)
                  probability that X is less than h and Y is less
Pr[X<h, Y<k]
                  than k
U, V, X, Y
                 random variables
u, v, x, y, t
                  specific values of random variables
                  forward velocity
                  fixed positive constant less than 1
Œ
                  mean of forward velocity V
μc
```

^μ u, ^μ ν	mean of subscripted random variable
^μ y	mean of lateral acceleration $A_{\mathbf{y}}$
$^{\mu}$ z	mean of vertical acceleration Az
ρ	correlation coefficient between two random variables
σc	standard deviation of forward velocity $V_{\mathbf{C}}$
σ _u , σ _v	standard deviation of subscripted random variable
$^{\sigma}y$	standard deviation of lateral acceleration ${\sf A}_{\sf y}$
σz	standard deviation of vertical acceleration Az
Φ (t)	standard normal distribution at t

BIVARIATE NORMAL DISTRIBUTION

A bivariate normal distribution of a random vector (U, V) is characterized by parameters: $\mu_{\bm u},~\mu_{\bm v},~\sigma_{\bm u},~\sigma_{\bm v}$ and $\rho.$ The density function

$$f(u,v) = \left[2\pi\sigma_{u}\sigma_{v}\sqrt{(1-\rho^{2})}\right]^{-1} \exp\left(-\left\{\left[(u-\mu_{u})/\sigma_{u}\right]^{2} - 2\rho\left[(u-\mu_{u})/\sigma_{u}\sigma_{v}\right]\right] + \left[(v-\mu_{v})/\sigma\right]^{2}\right\} / 2(1-\rho^{2})$$

is defined over the entire (u, v) plane. When the variables U and V are standardized, by defining the new variables

$$f(x, y) = (2\pi\sqrt{1-\rho^2})^{-1} \exp[-(x^2 - 2\rho xy + y^2) / 2(1-\rho^2)]$$

the density function of (X, Y) reduces to the canonical bivariate normal density

$$X = (U - \mu_u)/\sigma_u$$
, $Y = (V - \mu_v)/\sigma_v$

defined over the entire (x, y) plane. The parameter ρ is called a correlation coefficient and takes values in the interval (-1, 1). Without any loss of generality, this canonical density f(s, y) is considered in this study.

The density function f(x, y) exhibits certain properties. It is symmetric in opposite quadrants since

$$f(x, y) = f(-x, -y)$$

and

$$f(x, -y) = f(-x, y)$$

Further, f(x, y) is constant over all the ellipses

$$x^2 - 2\rho xy + y^2 = c(1 - \rho^2)$$

for every value of x. (Fig. 1) The intercepts made by these ellipses on the x and y axes are equal. If ρ is positive, the major axis of the ellipse is along the 45° line with a length of $2\sqrt{c(1+\rho)}$; and the minor axis is along the 135° line with a length of $2\sqrt{c(1-\rho)}$. If ρ is negative, the major axis is along the 135° line with a length of $2\sqrt{c(1-\rho)}$; the minor axis along the 45° line has a length of $2\sqrt{c(1+\rho)}$. (Ref. 2) The ellipse

$$x^2 - 2\rho xy + y^2 = (1 - \rho^2) \log 1/(1 - \alpha)^2$$

for all $0 < \alpha < 1$, contains the α proportion of the (X, Y) distribution. (Ref. 3)

The marginal distributions of X and Y are standard normal with the covariance between x and y equal to ρ . When $\rho=0$, then

$$f(x, y) = (\sqrt{2\pi})^{-1} \exp(-x^2/2) (\sqrt{2\pi})^{-1} \exp(-y^2/2)$$
$$= f(x) \cdot f(y)$$

which is a product of standard normal densities, implying that $\rho=0$ if and only if X and Y are independent. When $\rho \neq 0$, bivariate normal probabilities $\Pr(X < h, Y < k)$ for a few selected values of h and k are available from tables and graphs. (Ref. 4, 5) For general values of h and k approximation and interpolation methods are used.

DERIVATION OF CONDITIONAL DENSITIES

Conditional Density of X Given Y=y. It was stated earlier that if a random vector (X, Y) has a bivariate normal distribution, then the marginal distribution of either X or Y is normal with mean 0 and variance 1. The conditional distribution of X for a fixed value of Y=y, however, is normal with mean ρy and variance $(1-\rho^2)$. The conditional density f(x|Y=y) is derived below.

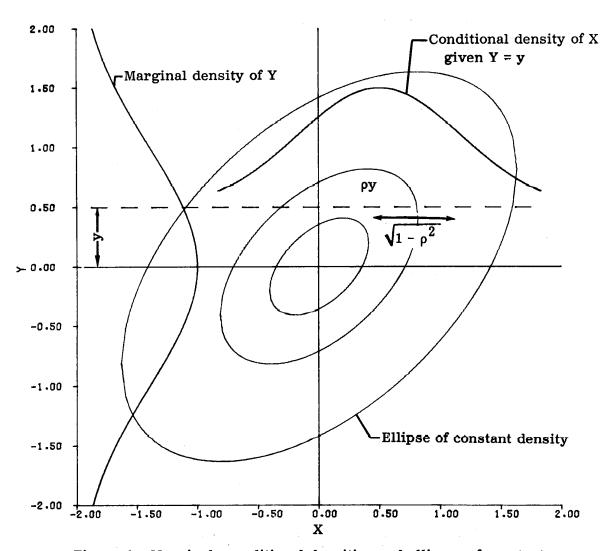


Figure 1. Marginal, conditional densities and ellipses of constant densities from bivariate normal density.

$$f(x|Y = y) = f(x, y)/f(y)$$

$$= \frac{\left(2\pi\sqrt{1-\rho^2}\right)^{-1} \exp\left[-(x^2 - 2\rho xy + y^2) / 2(1-\rho^2)\right]}{(\sqrt{2\pi})^{-1} \exp\left(-y^2/2\right)}$$

$$= \left[\sqrt{2\pi(1-\rho^2)}\right]^{-1} \exp\left\{-\left[x^2 - 2\rho xy + y^2 - (1-\rho^2)y^2\right]\right\}$$

$$= \left[\sqrt{2\pi(1-\rho^2)}\right]^{-1} \exp\left[-(x^2 - 2\rho xy + \rho^2 y^2)/2(1-\rho^2)\right]$$

$$= \left[\sqrt{2\pi(1-\rho^2)}\right]^{-1} \exp\left[-(x^2 - 2\rho xy + \rho^2 y^2)/2(1-\rho^2)\right]$$

which is the density of a normal distribution with mean ρy and variance $(1 - \rho^2)$ and is shown in Figure 1.

Conditional Density of X Given a < Y < b. The conditional density of X given a < Y < b is not normal and is derived as follows.

$$f(x|a < Y < b) = \frac{\left(2\pi\sqrt{1 - \rho^{2}}\right)^{-1} \int_{a}^{b} \exp\left[-(x^{2} - 2\rho xy + y^{2})/2(1 - \rho^{2})\right] dy}{(\sqrt{2\pi})^{-1} \int_{a}^{b} \exp\left(-y^{2}/2\right) dy}$$

$$= \left[\phi(b) - \phi(a)\right]^{-1} \left(2\pi\sqrt{1 - \rho^{2}}\right)^{-1} \cdot \int_{a}^{b} \exp\left\{-\left[y^{2} - 2\rho xy + \rho^{2}x^{2} + x^{2}(1 - \rho^{2})\right]/2(1 - \rho^{2})\right\} dy$$

$$= \left(\sqrt{2\pi}\right)^{-1} \exp\left(-x^{2}/2\right) \left[\phi(b) - \phi(a)\right]^{-1} \cdot \int_{a}^{b} \left[\sqrt{2\pi(1 - \rho^{2})}\right]^{-1} \exp\left[-(y - \rho x)^{2}/2(1 - \rho^{2})\right] dy$$

$$= f(x) \left[\phi(b) - \phi(a)\right]^{-1} \left\{\phi\left[(b - \rho x)/\sqrt{1 - \rho^{2}}\right] - \phi\left[(a - \rho x)/\sqrt{1 - \rho^{2}}\right]\right\}$$

where

$$f(x) = (\sqrt{2\pi})^{-1} \exp(-x^2/2)$$

is a standard normal density and

$$\Phi(t) = \int_{-\infty}^{t} f(x) dx$$

is the standard normal distribution function.

This conditional density is neither normal, nor symmetric. However, in special cases discussed below, symmetry is identifiable.

Symmetry in Conditioning -t < Y < t. With -t < Y < t, the conditional density of X at specific values of x and -x are

$$\begin{split} g_{t}(x) &= f(x|-t < Y < t) \\ &= f(x) \Big[\Phi(t) - (-t) \Big]^{-1} \left\{ \Phi\Big[(t - \rho x) / \sqrt{1 - \rho^{2}} \Big] - \Phi\Big[(-t - \rho x) / \sqrt{1 - \rho^{2}} \Big] \right\} \\ g_{t}(-x) &= f(-x|-t < Y < t) \\ &= f(-x) \Big[\Phi(t) - \Phi(-t) \Big]^{-1} \left\{ \Phi\Big[(t + \rho x) / \sqrt{1 - \rho^{2}} \Big] - \Phi\Big[(-t + \rho x) / \sqrt{1 - \rho^{2}} \Big] \right\} \end{split}$$

The symmetry of a standard normal density shows that f(-x) = f(x). With the asymmetry of distribution function $\phi(t) = 1 - \phi(-t)$, it is seen that

$$\Phi\left[\left(t + \rho x\right) / \sqrt{1 - \rho^{2}}\right] - \Phi\left[\left(-t + \rho x\right) / \sqrt{1 - \rho^{2}}\right]$$

$$= 1 - \Phi\left[\left(-t - \rho x\right) / \sqrt{1 - \rho^{2}}\right] - \left\{1 - \Phi\left[\left(t - \rho x\right) / \sqrt{1 - \rho^{2}}\right]\right\}$$

$$= \Phi\left[\left(t - \rho x\right) / \sqrt{1 - \rho^{2}}\right] - \Phi\left[\left(-t - \rho x\right) / \sqrt{1 - \rho^{2}}\right]$$

Thus $g_t(-x) = g_t(x)$, showing that for -t < Y < t the conditional density of X is symmetric in x, as shown in figure 2.

of X is symmetric in x, as shown in figure 2. The conditioning, -t < Y < t, with positive and negative values of correlation coefficient ρ also show symmetry of $g_t(x)$. It is to be noted that

$$g_{t}(x|\rho > 0) = f(x)[\Phi(t) - \Phi(-t)]^{-1} \cdot \left\{ \Phi\left[(t - \rho x) / \sqrt{1 - \rho^{2}} \right] - \Phi\left[(-t - \rho x) / \sqrt{1 - \rho^{2}} \right] \right\}$$

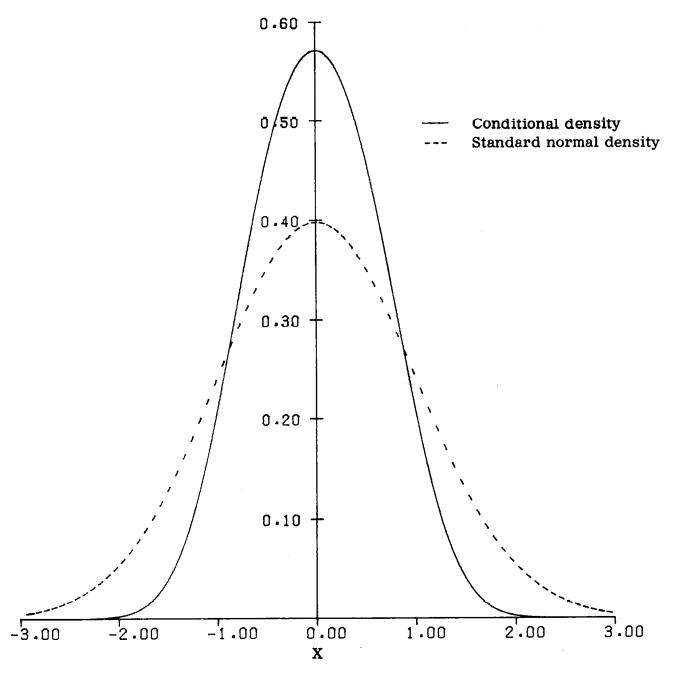


Figure 2. Conditional density of X given -t < Y < t (t = 1.000, probability = 0.6826) where (X, Y) is bivariate normal with ρ = 0.9000, and standard normal density.

$$g_{t}(x|\rho < 0) = f(x)[\Phi(t) - \Phi(-t)]^{-1}$$

$$\left\{ \Phi\left[(t + \rho x) / \sqrt{1 - \rho^{2}} \right] - \Phi\left[(-t + \rho x) / \sqrt{1 - \rho^{2}} \right] \right\}$$

By the symmetry of f(x), the asymmetry of $\phi(t)$, and the arguments given earlier, it is seen that $g_t(x|\rho>0)=g_t(x|\rho<0)$. The graph of such a density is shown in figure 2.

Symmetry when $-\infty < Y < t$ and $-t < Y < +\infty$. In these cases it is to be noted that $\Phi(-\infty) = 0$, $\Phi(\infty) = 1$. Thus the conditional densities of X are

$$\begin{split} g_{t}(x|\rho > 0) &= f(x|Y < t) \\ &= f(x) \big[\phi(t) \big]^{-1} \quad \phi \Big[(t - \rho x) / \sqrt{1 - \rho^{2}} \Big] \\ g_{-t}(x|\rho > 0) &= f(x|-t < Y) \\ &= f(x) \big[1 - \phi(-t) \big]^{-1} \left\{ 1 - \phi \Big[(-t - \rho x) / \sqrt{1 - \rho^{2}} \big] \right\} \\ &= f(x) \big[\phi(t) \big]^{-1} \left\{ \phi \Big[(t + \rho x) / \sqrt{1 - \rho^{2}} \big] \right\} \\ g_{-t}(-x|\rho > 0) &= f(-x|-t < Y) \\ &= f(x) \big[\phi(t) \big]^{-1} \left\{ \phi \Big[(t - \rho x) / \sqrt{1 - \rho^{2}} \big] \right\} \end{split}$$

Thus $g_t(x) = g_{-t}(-x)$, showing that a one-sided conditioning on Y yields the same density for x as does the conditioning on the other side for the opposite x. Further, for negative and positive values of ρ , it is to be noted that

and
$$g_{t}(x|\rho > 0) = f(x)[\Phi(t)]^{-1} \left\{ \Phi\left[(t - \rho x) / \sqrt{1 - \rho^{2}} \right] \right\}$$

$$g_{t}(x|\rho < 0) = f(x)[\Phi(t)]^{-1} \left\{ \Phi\left[(t + \rho x) / \sqrt{1 - \rho^{2}} \right] \right\}$$

$$= g_{-t}(x|\rho > 0)$$

Therefore, if the conditioning on Y and the sign of the correlation coefficient are reversed, the density remains invariant. An example of these densities is shown in figure 3.

DERIVATION OF CONDITIONAL DISTRIBUTIONS

Conditional Distribution Function of X Given Y = y. The distribution function from the conditional density

$$f(x|Y = y) = \left[\sqrt{2(1 - \rho^2)}\right]^{-1} exp\left[-(x - \rho y)^2/2(1 - \rho^2)\right]$$

derived earlier, is easily obtainable via the normal distribution function

with mean ρy and variance $(1-\rho^2).$ It is to be observed from figure 1, that mean ρy is a function of the correlation ρ and the specific conditioned value of y, but the variance depends only on ρ and is invariant for all values of y. Thus the width of any α level confidence interval remains the same irrespective of the conditioned values of y.

In applications, the conditioning of variable Y is seldom a fixed value. The conditioning is usually in a range a < Y < b, and the formulae for this case are different from the results for Y = y.

Conditional Distribution of X Given a < Y < b. The conditional density

$$f(x|a < Y < b) = f(x) [\Phi(b) - \Phi(a)]^{-1} \left\{ \Phi(b) - \rho x / \sqrt{1 - \rho^2} \right\} - \Phi(a - \rho x) / \sqrt{1 - \rho^2}$$
where

$$f(x) = (\sqrt{2\pi})^{-1} \exp(-x^2/2)$$

and

$$\Phi(t) = \int_{-\infty}^{t} f(x) dx$$

was derived earlier. A general expression for the distribution function

$$F(\mathbf{s}) = \int_{-\infty}^{\mathbf{s}} f(x|a < Y < b) dx$$

$$= \left[\Phi(b) - \Phi(a) \right]^{-1} \int_{-\infty}^{\mathbf{s}} f(x) \left\{ \Phi\left[(b - \rho x) / \sqrt{1 - \rho^2} \right] - \Phi\left[(a - \rho x) / \sqrt{1 - \rho^2} \right] \right\} dx$$

for all the values of s involves integration of the expression which is the product of the normal density and distribution function in the appropriate range of the x values. Specifically, for the computation of F(s), the

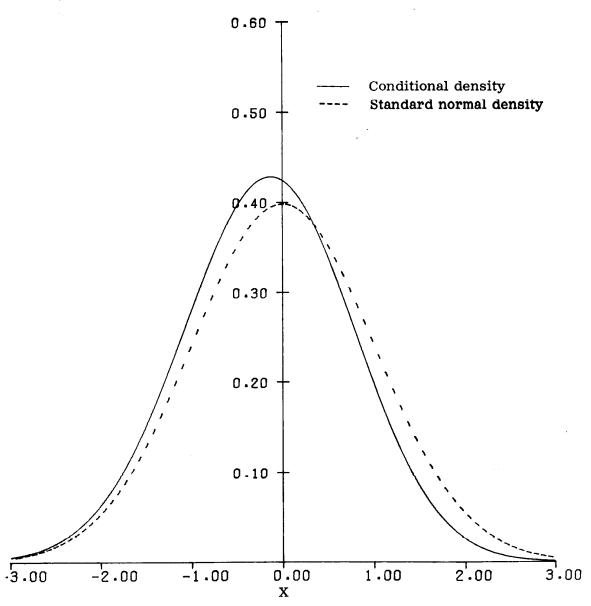


Figure 3. Conditional density of X given $-\infty < Y < t$ (t = 1.00, probability = 0.8413) where (X, Y) is bivariate normal with ρ = 0.6000, and standard normal density.

value of double integrals such as

$$G_{\rho}(s,t) = \int_{-\infty}^{s} \exp(-x^2/2) \left[\int_{-\infty}^{(t-\rho x)/\sqrt{1-\rho^2}} \exp(-u^2/2) du \right] dx$$

for all values of s, t and ρ are required. In terms of these functions, it is easily seen that

$$F(s) = \left\{2\pi \left[\Phi(b) - \Phi(a)\right]\right\}^{-1} \left[G_{\rho}(s,b) - G_{\rho}(s,a)\right]$$

A closed analytical expression for $G_{\rho}(s,t)$ is not available and for specific values, numerical methods may be employed. However, in cases where symmetry occurs, the numerical computations for a smaller range of values are needed. In order to calculate F(s) for all values of s, a, b and ρ , a computer program using quadratures was developed at DFRC and is given in the Appendix.

Rectangle Probabilities. The region (c < x < d, a < Y < b) is a rectangle in the (x, y) plane. Thus the joint probability Pr(c < X < d, a < Y < b) for real values of a, b, c and d corresponds to a rectangle probability. The appended computer program can be used to calculate all such rectangle probabilities. The procedure is to identify first that

$$Pr[c < X < d, a < Y < b] = Pr[c < X < d|a < Y < b] Pr[a < Y < b]$$

$$= [F(d) - F(c)] Pr[a < Y < b]$$

$$= [F(d) - F(c)] [\Phi(b) - \Phi(a)]$$

for all values of c < d and a < b, and then use the computer program with the proper inputs.

COMPUTER PROGRAM INPUTS AND OUTPUTS

The computer program developed at DFRC computes the conditional density and distribution function as outputs for specified values of x given the end points of the interval of the conditioning variable Y, and the correlation coefficient $\rho.$ Thus the inputs to the program are specific x values, end points of the Y interval and the ρ value. The output has two options. Either the density or distribution function, or both may be obtained by stating the options in the program.

The rectangle probabilities are to be obtained by finding the conditional probabilities. The computer program with its options is explained in the Appendix.

EXAMPLES

The following examples illustrate the use of the program and tables shown in the Appendix to calculate various probabilities.

The data for the examples are taken from a Closed Circuit Television (CCTV) experiment. In this experiment, two pilots, A and B, landed an aircraft with the help of an airborne television camera and video monitor. Each pilot made ten (10) touchdowns under visual flight regulations, and eighteen (18) touchdowns utilizing the closed circuit television monitor. The summary of data from the twenty-eight (28) touchdowns is given in Table 1. For this illustration the data parameters are vertical acceleration, $A_{\rm Z}$, forward velocity, $V_{\rm C}$ and lateral acceleration $A_{\rm Y}$.

Pilot	Parameter (Units)	Mean µ	S.D.	Correlation Between
A	A _z (G)	1.313	.2021	$(A_z, V_c) = .2481$
,	V _c (MPH)	60.25	1.3089	$(A_z, A_y) =0715$
	A _y (G)	.023	.1227	$(V_c, A_y) = .2807$
В	A _z (G)	1.294	.1044	$(A_{z}, V_{c}) =2569$
	V _c (MPH)	62.04	1.8747	$(A_z, A_y) =2199$
	A _y (G)	007	.0801	$(V_c, A_y) =1993$

TABLE I. SUMMARY OF 28 TOUCHDOWN DATA OF CCTV EXPERIMENT

The variables (A_z, V_c, A_y) are assumed to follow a multivariate normal distribution. Thus any two variables follow a bivariate normal distribution and any single variable, a univariate normal distribution, as shown in figure 1. Further, all the values in these date are considered to be parameter values.

Example 1. Computation of a 95% confidence interval of forward velocity $(V_{\rm C})$ given vertical acceleration $(A_{\rm Z})$ mean is within \pm one standard deviation (σ) . It is desired in this example to determine a 95% confidence interval for aircraft forward velocity $(V_{\rm C})$, in miles per hour, at the point of touchdown, given the pilot's average vertical acceleration $(A_{\rm Z})$, in G's, within \pm one standard deviation. The 95% confidence interval end points for $V_{\rm C}$ given $A_{\rm Z}$ mean is within \pm σ are obtained by solving for \pm from the equation

.95 = Pr[-t <
$$(V_c - \mu_c)/\sigma_c < t|-1 < (A_z - \mu_z)/\sigma_z < 1$$
]
= Pr[-t < X < t|-1 < Y < 1]

and identifying the interval as $(-t\sigma_c + \mu_c, t\sigma_c + \mu_c)$.

The solution of the equation for pilot A data of μ_{C} = 60.25, σ_{C} = 1.3089, μ_{Z} = 1.313, σ_{Z} = 0.2021 and correlation (A_Z, V_C) = -.2481, yields the value of t = 1.91666. The 95% confidence interval, therefore, becomes

This shows that if in pilot A data, the aircraft's vertical acceleration at touchdown is within $+1.3\,\pm0.2$ G's, he has a 95% chance of landing the aircraft between 58 and 63 MPH.

For pilot B data, from table 1, the t value computes to be 1.9136. Thus the 95% confidence interval is

indicating if pilot B's vertical acceleration data at touchdown is within ± 1.3 ± 0.1 G's, he also has a 95% chance of landing the aircraft between 58 and 63 MPH.

Example 2. Computation of the probability that the forward velocity (V_c) and (A_y) are both within $\pm \sigma$ of each variable. The probability of V_c and A_y being within $\pm \sigma$ of each respective mean is an example of rectangle probability. In this example, the probability that simultaneously, V_c and A_y , will be within one standard deviation of each variable's respective mean is to be computed.

This rectangle probability can be obtained by finding

$$Pr[-1 < (V_C - \mu_C)/\sigma_C < 1, -1 < (A_y - \mu_y)/\sigma_y < 1]$$

= $Pr[-1 < X < 1 \mid -1 < Y < 1] Pr[-1 < Y < 1]$

From univariate tables, $Pr[-1 < Y < 1] = \phi(1) - \phi(-1) = .6826$ and is not affected by the correlation coefficients. In order to obtain Pr[-1 < X < 1] -1 < Y < 1] the values of the correlation coefficients are needed.

] -1 < Y < 1] the values of the correlation coefficients are needed. The correlation coefficient (V_c , A_y) for pilot A data is equal to -0.2807. The computer program output, therefore, for this correlation yields

$$Pr[\mu_C - \sigma_C < V_C < \mu_C + \sigma_C$$
, $\mu_V - \sigma_V < A_V < \mu_V + \sigma_V] = .47554$

Thus, for pilot A there is a 48% chance that simultaneously at touchdown, the aircraft's forward velocity will be within 60 ± 1.3 MPH and the lateral

acceleration is within 0 ± 0.1 G's. Conversely, the probability is 0.52 that both variables will not simultaneously be within one standard deviation of their respective means. Similarly, for pilot B with the correlation (V_C, A_V) equal to .1993, the program yields

$$Pr[\mu_{c} - \sigma_{c} < V_{c} < \mu_{c} + \sigma_{c}, \mu_{y} - \sigma_{y} < A_{y} < \mu_{y} + \sigma_{y}] = .47078$$

which represents a 0.47 probability that the forward velocity will be within 62 ± 1.9 MPH and lateral acceleration is within 0 ± 0.08 G's.

Example 3. Computation of the probability of forward velocity (V_c) and lateral acceleration (A_y) being within $\pm \sigma$ of each variable, given vertical acceleration is equal to its mean ($A_z = \mu_z$). This rectangle probability can be obtained as in Example 2, except in this case the vertical acceleration (A_z) is set equal to the variable's mean value (μ_z). The probability in other words, is a function of a conditional correlation coefficient which is different from the coefficient given in the table.

For the pilot A data, this conditional coefficient is equal to .3809 and the program output yields

$$Pr[\mu_C - \sigma_C < V_C < \mu_C + \sigma_C$$
, $\mu_y - \sigma_y < A_y < \mu_y + \sigma_y] = .48391$

which represents a 0.48 probability that the forward velocity will be within 60.25 ± 1.309 MPH, and lateral acceleration within .023 ± 0.1227 G's given that vertical acceleration is 1.313 G's.

For pilot B, the conditional correlation coefficient is equal to -.2807 and the corresponding rectangle probability is

$$Pr[\mu_C - \sigma_C < V_C < \mu_C + \sigma_C$$
, $\mu_y - \sigma_y < A_y < \mu_y + \sigma_y] = .47554$

This represents a 0.48 probability that the forward velocity will be within 62.0 ± 1.9 MPH and lateral acceleration is within 0 ± 0.08 G's given the vertical acceleration is ± 1.294 G's.

Dryden Flight Research Center National Aeronautics and Space Administration Edwards, California, March 17, 1980

APPENDIX

The program to compute the conditional density and distribution function for specified values of x given the conditioning on variable Y.

PROGRAM MAIN 73/74 OPT=1 FTN 4.2+75060

```
PROGRAM MAIN (OUTPUT)
             C****
             C****
                                    ILLUSTRATIVE USE OF THE ENCLUSED COMPUTER
                                    PROGRAMS TO COMPUTE VARIOUS
             C***
                                    PROBABILITIES ASSOCIATED WITH THE EXAMPLES
             C****
 5
                                    GIVEN IN THE TEXT OF THIS PAPER...
             C****
             C****
             C****
                                    BY BROWNLOW, SDC/ISI
             C * * * *
                    PRINT 1, RPROB(-1.,1.,-1.,1.,-.2807)
10
                    PRINT 1, RPROB(-1.,1.,-1.,1.,-.1993)
                    PRINT 1, RPROB(-1.,1.,-1.,1.,.3809)
             C****
                   PRINT1, TINV(.95,-1.,1.,-.2481)
PRINT 1, TINV(.95,-1.,1.,-.2569)
FURMAT(* *F10.5)
15
                     END
```

TION CD 73/74 OPT=1 FTN 4.2+75360 10/25/79

```
FUNCTION CD(X)
C****
C****
                    CONDITIONAL DENSITY FUNCTION
C****
                    CD(X\setminus A < Y < B) = 1./SQRT(2*PI*EXP(X*X))*
C****
                     (PHI((B-R*X)/(SQRT(1-R*R)) - PHI((A-R*X)/(SQRT(1-R*R)))
C****
                     /(PHI(B) - PHI(A))
C****
C****
                    WHERE R = COEFFICIENT OF CORRELATION BETWEEN
C****
                    X AND Y
C****
C****
                                T
C * * * *
                    PHI(T) = INTEGRAL F(X) DX
C****
                              -INF
C****
C****
                    AND F(X) = 1./SQRT(2*PI*EXP(X*X))
C****
                   BY BROWNLOW, SDC/ISI
C****
C****
      COMMON/PARAM/A,B,R,SQR
      CD = .39894228/SQRT(EXP(X*X)) * ( PHI( (8-R*X)/SQR)-
     • PHI((A-R*X)/SQR))/(PHI(B)-PHI(A))
C****
      RETURN
      END
```

FUNCTION FINT2 73/74 0PT=1 FTN 4.2+75060

```
FUNCTION FINTS(F,A,B)
            C * * * *
            C****
                                INTEGRAL OF THE FUNCTION F FROM A TO B
                                BY GAUSSIAN-LEGENDRE QUADRITURE. 96 POINT FORM
            C * * * *
            C * * * *
                                REQUIRES 95 EVALUATIONS OF F(X).
 5
            C***
            C****
                                F MUST BE DECLARED EXTERNAL IN
                                THE CALLING PROGRAM.
            C ** * *
            C * * * *
                                BY BROWNLOW, SOCIESI
            C * * * *
10
                   DOUBLE PRECISION ROOT(48), WEIGHT(48), ANSWER, DA, DB
                  DOUBLE PRECISION ARY(49,2)
                   EQUIVALENCE (ARY(1,1), ROOT(1)), (ARY(1,2), WEIGHT(1))
            C * * * *
            C * * * *
15
            C * * * *
                                SET UP ROOTS AND WEIGHTS...
                   DATA ((ARY(I,J),J=1,2),I=1,13)
                                                     0.03255 06144 92363 16624200,
                     0.01527 57448 49602 969579009
                     0.04831 29951 36049 73111200,
                                                    J. J3251 61187 13868 835987DO,
                     0.08129 74954 64425 55399400,
                                                    0.03244 71637 14064 269364DO,
20
                                                    0.03234 38225 68575 92842900,
                     0.11359 58501 10555 72091100,
                     0.14597 37146 54896 94198900,
                                                     0.03220 62047 94030 25056900.
                                                     0.03203 44562 31972 66321300,
                     0.17309 58823 67518 60275900,
                                                    0.03182 97538 94411 00653500,
                     0.21003 13104 63557 20363330,
                     0.24174 31561 63840 01232800,
                                                    0.03158 93307 70727 16855800.
25
                     0.27319 88125 91349 14148700,
                                                    0.03131 64255 96861 355813D0,
                                                    0.03101 03325 86313 83742300,
                     0.30436 49443 54496 35302450,
                                                     0.03067 13761 23669 14701400,
                     0.33520 35228 92625 42261600,
                                                     0.03029 99154 20827 59379400,
                     0.35559 58614 72313 63503190,
                                                     0.02989 63441 36328 38598400.
                     0.39579 76498 28908 60328500,
30
                     0.42547 89884 07300 54536500.
                                                     0.02946 10899 58167 90597000,
                     0.45470 94221 67743 00863600,
                                                     0.02899 46141 50555 23654300,
                                                     0.02849 74110 65085 38564600,
                     0.48345 79739 20596 35976800,
                                                     0.02797 00076 16848 33444000,
                     0.51169 41771 54667 67358600,
                                                     0.02741 29627 26029 24282300/
                     0.53938 81083 24357 43622700,
35
            C * * * *
                   DATA ((ARY(I,J),J=1,2),I=19,37)/
                     0.55651 J4185 61397 163404D0, 0.02682 68667 25591 762198D0,
                                                     0.02621 23407 35672 41391300,
                     0.59303 23547 77572 03363400,
                                                     0.02557 30360 05349 36147930.
40
                     0.61372 58401 25468 57038600,
                                                     0.02490 06332 22483 61028800,
                     0.54416 34037 84967 10679800,
                                                     0.02420 48417 92354 69128200,
                     0.55871 83100 43915 15395300,
                     0.69256 45366 42171 56134400,
                                                     0.02348 33790 35926 21934200,
                     0.71567 03123 48967 52622500,
                                                     0.02273 70696 58329 37400100.
                                                     0.02196 66444 38744 34919500,
                     0.73803 06437 44400 13285100,
45
                     0.75950 23411 76647 49870390,
                                                     0.02117 29398 92191 29498800,
                                                     0.02035 67971 54333 32459500.
                     0.78036 90438 57433 21760400,
                     0.80000 37441 39140 81722900.
                                                     0.01951 90811 40145 02241000,
                     0.81940 03107 37931 67553900,
                                                     0.01866 06796 27411 46738500,
                                                     0.01778 25023 16045 26033800,
                     0.33752 35112 28127 12149400,
50
                                                     0.01688 54798 54245 17245000,
                     0.85495 30334 34501 45546300,
                     0.87138 85059 09296 50287400,
                                                     0.01547 05629 02552 29138100,
                                                     0.01503 87210 26994 93830600.
                     0.33539 45174 32420 41605790,
                     0.40146 06353 15352 34131900,
                                                     0.01409 09417 72314 86091600,
                     0.91507 14231 20393 07420600,
                                                     0.01312 82295 56961 57263700.
55
                                                    0.01215 16046 71088 31953500/
                     0.72771 24567 22303 69396503,
```

```
DATA((ARY(I,J),J=1,2),I=38,48)/
                                                       0.01116 21020 99838 49359100.
                     0.93937 03397 52755 21593200,
                                                       0.01016 07705 35008 41575800,
                     0.95003 27177 84437 63575600.
60
                     0.95968 82914 48742 53930000,
                                                       0.00914 86712 30783 38563300,
                                                       0.00812 68769 25698 75921700,
                     0.96932 58284 53264 21217400,
                     0.47593 41745 35135 46645300,
                                                       0.00709 64707 91153 86526900,
                                                       0.00605 85455 04235 96168300,
                     0.99251 72635 53014 67744700.
                     0.98005 41263 29523 79948100,
                                                       0.00501 42027 42927 51759300,
65
                     0.99254 39003 23762 62457200,
                                                       0.00396 45543 38444 68667400,
                     0.93598 18429 87209 29065090,
                                                       0.00291 07318 17934 94640800.
                                                       0.00185 39507 38946 92173200.
                     0.97335 43758 63181 67772400.
                     0.99968 95038 83230 76682870,
                                                       0.00079 67920 65552 01242900/
70
             C****
             C * * * *
            C****
                                 INTEGRATION DONE BY TRANSLATING F TO THE
            C * * * *
                                 INTERVAL -1 TO 1
             C * * * *
75
                   ANSWER = 0.00
                   03 = 3
                   DA = A
            C * * * *
                   DJ 1 I=1,48
8 )
                   OO_{\bullet}S \setminus ((AG + BG) + (I) + (AG + BA)) / 2 \cdot DO
                   ANSWER = ANSWER + WEIGHT(I) * F(T)
                   \Gamma = ((D8-DA)*(-RDUT(I)) + (DB+DA))/2.D0
                   ANSWER = ANSWER + WEIGHT(I) * F(T)
             C * * * *
85
                   FINT2 = (D3-DA) * ANSWER/2.DO
             C * * * *
                   RETURN
                   END
```

```
FUNCTION RECT(A,B,R)
C****
                      RECTANGLE PROBABILITY...
VOLUME UNDER THE NORMAL BIVARIATE DENSITY,
C * * * *
C****
                      -INF<X<A, -INF<Y<B.
C****
C****
C***
                      BY BROWNLOW, SDC/ISI
C****
       COMMON/GPARM/ AA, 38, RR, SQR
       EXTERNAL G
C****
       AA = A
       38 = 3
       RR = R
       SAR = SART(1.-R*R)
C * * * *
       RECT = FINT2(G_2-15.,A)
C***
       RETURN
       ENO
```

FUNCTION G 73/74 OPT=1 FTN 4.2+75060

FUNCTION G(X)

C**** C**** CONDITIONAL DISTRIBUTION FUNCTION...

C**** CJMMON/GPARM/A,B,R,SQR

5 C * * * *

T = (3-R*X)/SQRG = EXP(-X*X/2.)*PHI(T)*2.506628275

RETURN END

10

FUNCTION TINY 73/74 OPT=1 FIN 4.2+75060

```
FUNCTION TINV(P,A,B,R)
                C * * * *
                C****
                                      GIVEN A<Y<B FIND T SO THAT -T \le X \le T AND P(-T \le X \le T) = P
                C * * * *
                C****
   ö
                                      WITH COEFFICIENT OF CORRELATION BETWEEN X AND
                C****
                C***
                                      Y EQUAL TO R.
                C***
                C * * * *
                                      P(-T < X < T \setminus A < Y < B) = P(-T < X < T, A < Y < B)/P(A < Y < B)
                C * * * *
  10
                                    T IS FOUND BY INTERVAL HALVING.
                C * * * *
                                      BY BRUWNLOW, SDC/ISI
                C * * * *
                C * * * *
                C * * * *
. 15
                       (A)IH9-(B)IHS = MCNBC
                       TMAX = 10.
                       C = VITT
                C * * * *
                       00 1 I=1,50
  20
                       T = (TMAX + TMIN)/2.
                C * * * *
                      PEDMPT = RPROB(4.3.-T.T.R)/DENOM
                C * * * *
                       IF(PCOMPT .GT. P) TMAX = T
                       IF(PCOMPT .LT. P) TMIN = T
  25
                       IF( ABS(PCOMPT-P) .LE. 1.E-5) GO TO 2
                      CINTINUE
                C***
                       PRINT 100, P.A.B.R
                  100 FJRMAT(* COULDN'T FIND T IN 50 ITERATIONS: P=*, F7.4, * A=*, F7.4,
  30
                      * B=*,F7.4,* R=*,F7.4)
                       TINV = (TMIN+TMAX)/2.
                       RETURN
                C * * * *
                       TINV = T
  35
                       RETURN
                       CV3
```

```
FUNCTION RPROB(A,8,C,D,R)
            C * * * *
                                 RECTABLE PROBABILITY FOR BIVARIATE
            C****
            C****
                                 NORMAL DISTRIBUTION ...
 5
            C****
                                   CKXKD
            C * * * *
            C * * * *
                                   A < Y < 3
            C****
                                 AND THE COEFFICIENT OF CORRELATION BETWEEN
            C****
                                 ISINDE A PRINCIPE AS
            C****
10
            C****
            C****
                  RPROB = (RECT(0.3,R) - RECT(0,3.R) - RECT(0,A,R) + RECT(0,A,R))
                          *0.159154943
            C****
15
            C****
                   RETURN
                   END
```

FUNCTION PHI 73/74 OPT=1 FTN 4.2+75060

C**** C****

60 RETURN END

```
FUNCTION PHI(X)
             C * * * *
             C****
             C***
                                  NORMAL(0,1) DISTRIBUTION FUNCTION
             C****
                                  PHI(X) = INTEGRAL OF NORMAL DENSITY
 5
             C * * * *
                                  .X OT YTINIANI- PCAR
             C****
                                  BY BRIWNLIW, SDC/ISI
             C****
             C * * * *
10
                   LUGICAL FLAG
                   IF(X .GT. -10.) GJ TO 1
PHI = 0.
                    RETURN
             C***
15
               1
                    IF(X .LT. 10.) GD TD 2
                   PHI = 1.
                    RETURN
             C****
               2
                   FLAG = .T.
             C***
20
             C****
                                  DETERMINE IF X>O, SERIES EXPANSION IS FOR
             C****
                                  PUSITIVE VALUES OF X..
             C****
                   IF(X .GT. 0.) GO TO 3
25
                    FLAG = .F.
             C * * * *
             C***
                                  INITIALIZE VALUES FOR PARTIAL SUM OF THE SERIES...
             C * * * *
               3
                   Z = ABS(X)
30
                   D = 1.
                    SUM = 0.
                    TJP = Z
                    83T = 1.
             C****
35
                   CONTINUE
                    SAVE = SUM
                    SUM = SUM + TOP/BOT
             C * * * *
             C****
                                  CONTINUE TO SUM UNTIL MACHINE UNDERFLOWS...
             C****
40
                    IF(SAVE .E). SUM) GO TO 5
             C****
             C***
                                  UPDATE EXPRESSIONS FOR THE SUM...
             C****
45
                   TUP = TUP + Z + Z
                    9 = 9 + 2.
                    30T = 30T*0
                   30 TO 4
             C****
50
             C * * * *
             C * * * *
                                  DEPENDING UPON WHETHER ORIGINAL X>O OR X<O,
             C****
                                  GET APPROPRIATE INTEGRAL VALUE...
             C****
               5
                   PHI = SUM/SQRT(6.233185303*EXP(X*X)) +.5
55
                    IF (FLAG) RETURN
             C * * * *
                    PHI = 1.-PHI
```

```
FUNCTION FRAC(PV, Y1, Y2)
             C****
             C****
                                 GIVEN A BIVARIATE NORMAL DISTRIBUTION
             C * * * *
                                  WITH COEFFICIENT OF CORRELATION RHO
 5
             C****
                                 AND Y1 < Y < Y2, FRAC(PV, Y1, Y2) RETURNS
             C****
                                 THAT VALUE T, SUCH THAT:
             C****
             C****
                                 PROB(-T < X < T, Y1 < Y < Y2) = PV
             C***
                                 BINARY SEARCH, LIMITED TO A MAXIMUM OF 20 ITERATIONS
10
             C****
             C****
             C****
             C****
                                 BY BROWNLOW, SDC/ISI, 11/79
             C****
15
             C****
                   KOUNT = 0
                   TMIN = 0.
                   TMAX = 10.
             C****
20
              1
                   T = (TMIN+TMAX)/2.
             C****
                   VAL = RECT(-T, T, Y1, Y2)
               PRINT 100, VAL, T
100 FORMAT(* *2F10.6//)
25
             C****
             C****
             C++++
                                 IF WERE WITHIN 1.6-5 OF THE VALUE, WE
             C****
                                 HAVE FOUND THE SOLUTION...
             C****
30
                   IF( ABS(VAL-PV) .LT. 1.E-5) GO TO 2
             C***
                   IF(VAL .LT. PV) TMIN=T
                   IF(VAL .GT. PV) TMAX = T
             C * * * *
             C****
35
                                 CHECK FOR MAXIAUM NUMBER OF ITERATIONS...
             C * * * *
                   IF(KOUNT .GE.20)
                                        RETURN
                   KOUNT = KOUNT + 1
             C****
40
             C****
                   GU TO 1
             C * * * *
               2 FRAC = T
             C****
45
             C****
                   RETURN
                   E 10
```

```
FUNCTION CONDEN(X)
              C****
              C***
                                      CONDITIONAL DENSITY FUNCTION OF X, GIVEN
              C****
                                      A<Y<B FROM BIVARIATE NORMAL DISTRIBUTION F(X,Y) WITH CDEFFICIENT OF CORRELATION RHO.
 5
              C * * * *
              C****
              C****
                                      BY BRJWNLJW, SDC/ISI, 11/79
              C***
              C****
10
                      COMMON/ARG/RHO,A,B
              C****
              C * * * *
                                      SET UP THE PARAMETERS, PHI IS THE UNIVARIATE NORMAL DISTRIBUTION FUNCTION.
              C****
              C****
15
                      R = SQRT(1.-RHO*RHO)
                      0 = PHI(8)-PHI(A)
                      T = PHI((3-RHO+X)/R) - PHI((4-RHO+X)/R)
                      CUNDEN = EXP(-X*X/2.)*T/(D*2.506628275)
20
              C * * * *
                      RETURN
                      END
```

```
FUNCTION G(S)T)
                C * * * *
                 C****
                                           BIVARIATE NORMAL DISTRIBUTION FUNCTION. G(S \! \cdot \! 1) = DOUBLE INTEGRAL OF NORMAL
                 C * * * *
                 C****
                                            BIVARIATE DENSITY FUNCTION, -INF TO S.
 5
                                            -INF TO T.
                 C****
                 C * * * *
                                           MUTICE THAT THE NUMERICAL COMPUTATIONS USE THE FACT THAT THE CONTRIBUTION TO THE INTEGRAL VALUE FROM -INF TO -15.
                 C****
                 C****
                 C****
10
                                            15 INSIGNIFICANT.
                 C++++
                 C****
                                            AY BROWNEDW, SDC/ISI, 11/79
                 C****
                 C * * * *
                         COMMONIPASSIT
15
                         EXTERNAL FC4
                          TT = T
20
                 C * * * *
                         G = FINT2(FCN+-15+,S)/5+283195308
                 C****
                         RETURN
                         E 40
```

```
FUNCTION FON(X)
```

```
C****
            C****
                                 DENSITY FUNCTION FOR DOUBLE INTEGRAL,
            C****
                                 PHI(X)*Z(X), WHERE PHI AND Z ARE THE
                                 NORMAL DISTRIBUTION AND DENSITY FUNCTIONS
            C****
            C++++
                                 RESPECTIVELY.
             C * * * *
            C****
                                BY BROWNLOW, SUC/ISI, 11/79
            C * * * *
            C***
10
            C****
                   CUMMON/ARG/RHO,A,A
                   COMMON/PASS/TT
                   Z(ARG) = EXP(-ARG*ARG/2.)
15
            C****
            C****
                   U = (TT-RHJ*X)/SQRT(1.-RHG*RHG)
            C * * * *
                   FCN = PHI(U)*Z(x)*2.505628275
20
            C***
            C****
                   RETURN
                   £ 4 D
```

FUNCTION RECT 73/74 0PT=1 FTN 4.2+75060 0

```
FUNCTION RECT(X1,x2,y1,y2)

C****

C***

C**

C**
```

451034 540

FUNCTION CONDIST(X) C**** C * * * * CONDITIONAL DISTRIBUTION FUNCTION OF X GIVEN C * * * * ASYS FROM BIVARIATE NORMAL DISTRIBUTION 5 C * * * * F(X,Y) WITH COEFFICIENT OF CORRELATION RHO. C**** C**** BY BROWNLOW, SOCKISI, 11/79 C**** C * * * * CIMMIN/ARG/RHD, A+B 10 C*** C**** PHI IS THE UNIVARIATE NORMAL DISTRIBUTION C**** FUNCTION. C**** CONDIST=(G(X,B)+5(X,A))/((PHI(B)-PHI(A))+6.283185308) 15 C*** RETURN E 40

FUNCTION FINT2 73/74 37T=1 FTN 4.2+75060

```
FUNCTION FINTS (F.A.B)
            C * * * *
            C * * * *
                                 INTEGRAL OF THE FUNCTION F FROM A TO B
            C * * * *
                                 BY SAUSSIAN-LESENDRE QUADRITURE, 96 POINT FORM
            C * * * *
                                 REJUIRES 96 EVALUATIONS OF F(X).
 5
            C****
            C * * * *
                                 F AUST HE DECLARED EXTERNAL IN
            C * * * *
                                 THE CALLING PROGRAM.
                                 BY BEDWALDW, SOCKISI
            C****
10
            C****
                   DOUBLE PRESISION ROOF (48), WEIGHT (48), ANSWER, DA, DB, ARY (48, 2)
                   EQUIVALENCE (ARY(1,1),RODT(1)), (ARY(1,2),WEIGHT(1))
            C****
            C + + * *
            C * * * *
15
                                 SET UP ROOTS AND WEIGHTS ...
                   DATA ((ARY(i,j),j=1,2),[=1,18)
                                                      0.03255 06144 92363 16624200,
                     0.01627 57448 49602 46957990.
                                                      0.03251 61187 13868 83578700,
                     0.04851 29351 36049 73111200,
                     0.08127 74954 54425 55899400,
                                                      0.03244 71637 14064 26936400,
                     0.11367 53501 10565 92091100,
                                                      0.03234 39225 58575 92342900,
20
                                                      0.03220 52047 94030 25056900,
                     J.14597 37146 34396 94198900,
                     0.1740 / 63823 57613 60275900,
                                                      0.03203 44562 31992 66321300,
                                                      0.03182 87588 94411 00653500,
                     0.21003 13104 50567 20350300.
                     0.24174 31561 53340 01232800,
                                                      0.03158 93307 70727 16855800,
25
                     0.27319 38125 91049 14144700,
                                                      0.03131 64255 96861 35581300,
                     0.30435 44443 54495 35302400,
                                                      0.03101 03325 86313 83742300,
                                                      0.03067 13751 23669 14901400,
                     0.33520 35228 92025 42261630,
                     0.36537 68614 72313 53503100,
                                                      0.03029 99154 20827 59379400,
                     0.39579 76498 25903 50328500,
                                                      0.02939 63441 36328 38598400,
                     0.42547 89884 07300 54536500,
                                                      0.02946 10899 58167 90597000,
30
                     0.45470 94221 67743 00863600,
                                                      0.02879 46141 50555 23654300,
                                                      0.02849 74110 65085 38564600.
                     0.43345 74739 20596 35476300,
                                                      0.02797 00076 16948 33444000,
                     0.51169 41771 5+567 57358600,
                                                      0.02741 29627 26029 24232300/
                     0.53435 31083 24357 43622700,
             C****
35
                   0.414 = ((.444(1.1).1=1.2).1=19.37)/
                     0.56601 34185 61347 16840400,
                                                     0.02682 68667 25591 76219900,
                     U.54303 23647 77572 0d368400,
                                                      0.02621 23407 35572 41391300.
                     0.61892 58401 25468 57038600.
                                                      0.02557 00360 05349 36149900,
                                                      0.02490 06332 22483 61029800,
0.02420 48417 92364 69128200,
                     0.64415 34037 34957 10679500,
40
                     0.55371 3310J 4391m 15395390,
                                                      0.02348 33990 35926 21934200,
                     0.54255 45365 +2171 56134400.
                     J.71567 63123 45767 525225333,
                                                      0.02273 70696 58329 37430100.
                     0.73833 05437 44+05 13285100,
                                                      0.02176 66444 38744 34919500,
                     0.75360 23411 76647 49870300,
                                                      0.02117 29398 92191 29898300,
45
                                                      0.02035 67971 54333 32459500,
                     0.73035 90438 57433 21750400.
                     0.80030 37441 37140 31722900,
                                                      0.01951 90811 40145 02241000,
                                                      0.01366 05796 27411 46738500,
                     0.41940 03107 37431 67553430,
                     0.83752 35112 25127 12147400,
                                                      0.01778 25023 16045 26033800,
                                                      0.01638 54798 64245 17245000,
                     U.85495 90334 34601 45546300,
50
                     0.87134 35077 09246 50287400,
                                                      0.01597 05629 02562 29138100,
                     0.83689 45174 02420 41605700.
                                                      0.01503 87210 26994 93800600,
                                                      0.01409 09417 72314 86091600,
                     0.90146 05353 15452 34131700,
                     0.91007 14231 20393 07420500,
                                                      0.01312 82295 66961 57253700,
                                                      0.01215 15046 71088 31953500/
55
                     0.92771 24567 22303 54096500.
             C****
                   )(64,66 = 1,(2,1=1,2),1=38,48)/
```

```
í
```

```
0.01116 21020 99838 49859100,
0.01016 07705 35008 41575900,
                        0.43937 03397 52755 2159320),
                         0.40003 27177 84437 63575600.
60
                         0.95968 42914 48742 53930000,
                                                               0.00914 86712 30783 38653300,
                                                               J.J0912 68769 25698 759217D0,
J.J07J9 64707 91153 865269D0,
                         0.75532 63234 53264 21217470,
                         J.97543 91745 35135 45645300,
                         0.43201 72035 53014 57744700,
                                                               J.JJ605 85455 04235 961683DO,
                                                               0.00501 42027 42927 517693D0,
0.00396 45543 38444 686574D0,
                         0.43905 41263 29523 79948100.
65
                         0.44254 34003 23762 52457200,
                        0.47575 18424 87207 29365000,
                                                               0.J0291 07318 17934 946408DO,
                        J.47835 43753 63181 57772400,
J.44958 95038 83230 7668280J,
                                                               0.00185 39607 83946 92173200,
                                                               0.30379 67920 65552 01242900/
              C * * * *
              C****
73
              C****
                                      INTEGRATION DUNE BY TRANSLATING F TO THE
              C****
                                      INTERVAL -1 TO 1
              C * * * *
                      4454ER = 0.00
75
                      )} = }
                      )1 = A
              C****
                      01 1 I=1,43
                      T = ((06+04)*PIOT(I) + (08+04))/2.00
                      A45w \pm R = A45w \pm R + AEIGHT(I) * F(T)

T = ((03-04)*(-R33T(I)) + (08+04))/2.00
80
                      \Delta VSWFR = \Delta VSVER + VEIGHT(I) + F(T)
                 1
              C****
                      FINT2 = (78-0A)*445WER/2.00
85
                      RETURN
                      F 40
```

```
FUNCTION PHI(X)
             C****
             C****
             C****
                                  NORMAL(0,1) DISTRIBUTION FUNCTION
                                  PHI(X) = INTEGRAL OF NORMAL DENSITY FROM -INFINITY TO X.
 5
             C****
             C****
             C****
             C****
                    LOGICAL FLAG
                    IF(X .GT. -10.) GD TO 1
PHI = 0.
10
                    RETURN
             C****
                    IF(X .LT. 10.) 60 TO 2
               1
15
                    PHI = 1.
                    RETURN
             C****
               2
                   FLAG = .T.
             C****
                                  DETERMINE IF X>O. SERIES EXPANSION IS FOR
20
             C****
             C++++
                                  POSITIVE VALUES OF X..
             C****
                    IF(X .GT. ).) GO TO 3
                    FLAG = .F.
             C****
25
             C****
                                  INITIALIZE VALUES FOR PARTIAL SUM OF THE SERIES...
             C****
               3
                   Z = A3S(X)
                   D = 1.
SJM = 0.
30
                    TOP = Z
                    30T = 1.
             C****
                    CONTINUE
35
                    SAVE = SUM
                    SUM = SUM + TOP/BOT
             C****
                                  CONTINUE TO SUM UNTIL MACHINE UNDERFLOWS...
             C****
             C***
40
                   IF(SAVE .EQ. SUM) GO TO 5
             C****
             C****
                                  UPDATE EXPRESSIONS FOR THE SUM...
             C * * * *
                    TJP = TJP*Z*Z
45
                    0 = 0 + 2.
                    301 = 301*0
                    GJ TJ 4
             C****
             C****
50
             C****
                                  DEPENDING UPON WHETHER ORIGINAL X>O OR X<O,
             C****
                                  GET APPROPRIATE INTEGRAL VALUE...
             C * * * *
               ź
                   PHI = SUM/SQRT(6,283185308*EXP(X*X)) +.5
                   IF(FLAG) RETURN
55
                   P4I = 1.-P41
             C****
```

FTN 4.2+75069 (FUNCTION PHI 73/74 OPT=1

RETURN END 60

<u></u>					
1, Report No. NASA TM-81350	2. Government Access	ion No.	3. Recipient's Catalog	No.	
4. Title and Subtitle	1	5. Report Date			
BIVARIATE NORMAL CONDITIONAL	AND RECTANGULA	AR -	May 1980		
PROBABILITIES: A COMPUTER PRO	CATIONS	6. Performing Organiz	ration Code		
7. Author(s) Ram Swaroop, James D. (Systems Development Conflight Research Center)		8. Performing Organiz	ation Report No.		
riight Research Center)	10. Work Unit No.				
9. Performing Organization Name and Address			199-10-35-11		
	NASA Dryden Flig	nt Research Center			
System Development Corporation	P. O. Box 273		11. Contract or Grant	No.	
Edwards, Calif. 93523	Edwards, Calif. 93	3523	NAS4-2334		
		<u> </u>	13. Type of Report an	d Period Covered	
12. Sponsoring Agency Name and Address					
	iniatuatia		Technical Men	orandum	
National Aeronautics and Space Adm Washington, D. C. 20546	mistration		14. Sponsoring Agency	Code	
Haamington, D. C. 20040					
15. Supplementary Notes					
10. Suppliestally Holds					
16. Abstract					
		•			
Nommal distuit sation i				•	
Normal distribution i	s widely employed	in numerous discipi	ines. Uniortunat	ely,	
probabilities for the multi This paper presents some	ivariate normal di	stribution are genera	lly not available.	_	
programs for conditional	results for the bi	variate normai distri	bution. Compute	r oint	
probabilities for rectangu	ilar regions are gi	ven: routines for co	mnuting freetile	Ollit	
points and distribution fu	nctions are also p	resented. Some exam	nples from a close	ed	
circuit television experin	ent are included.		p.200 12 0 a 01000		
-					
47 Va. Mark (C		10 Disable at 01-1-			
17. Key Words (Suggested by Author(s))		18. Distribution Statement			
Normal distribution hiverists norm	al distribution	Unclassified-U	nlimited		
Normal distribution, bivariate norm conditional normal distribution, man		J			
distribution, fractile points, bivariate normal					
probabilities, rectangle probabilitie			COLD .	notogomi. EE	
_			51AK (category: 65	
19. Security Classif. (of this report)	Classif. (of this report) 20. Security Classif. (of this page)		21. No. of Pages	22. Price*	
Unclassified Unclassified		39	\$3.75		
Onotabanied				70	