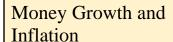
N. Gregory Mankiw









Premium PowerPoint Slides by Ron Cronovich

In this chapter, look for the answers to these questions:

- How does the money supply affect inflation and nominal interest rates?
- Does the money supply affect real variables like real GDP or the real interest rate?
- How is inflation like a tax?
- What are the costs of inflation? How serious are they?

1

Introduction

§ This chapter introduces the quantity theory of money to explain one of the Ten Principles of Economics from Chapter 1:

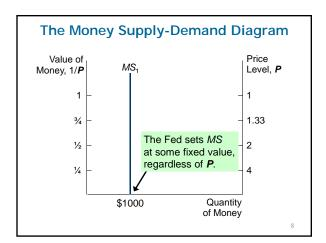
Prices rise when the govt prints too much money.

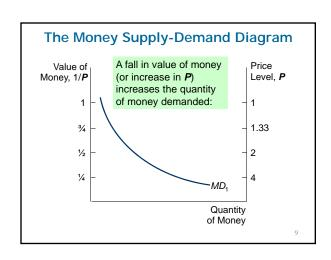
§ Most economists believe the quantity theory

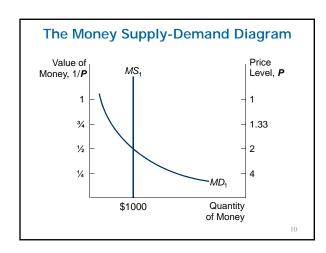
	.
The Value of Money	
§ P = the price level (e.g., the CPI or GDP deflator)	
§ Example: basket contains one candy bar.	
§ If P = \$2, value of \$1 is 1/2 candy bar § If P = \$3, value of \$1 is 1/3 candy bar	
§ Inflation drives up prices	
3	
The Quantity Theory of Money	
§ Developed by 18 th century philosopher David Hume and the classical economists	
§ Advocated more recently by Nobel Prize Laureate Milton Friedman	
§	
We study this theory using two approaches:1. A supply-demand diagram	
2. An equation	
]
Money Supply (MS)	
§ In real world, determined by Federal Reserve, the banking system, consumers.	
§ In this model, we assume	
5	
5	1

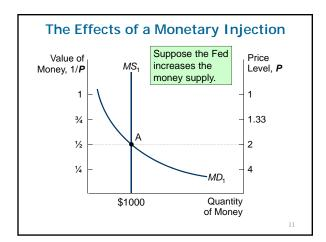
Money Demand (MD) § Refers to § Depends on § Thus, quantity of money demanded is ______ related to the value of money and _____ related to P, other things equal. (These "other things" include real income, interest

rates, availability of ATMs.)









A Brief Look at the Adjustment Process

Result from graph: Increasing MS causes **P** to rise. How does this work? Short version:

- § At the initial **P**, an increase in MS causes
- § People get rid of their excess money by spending it on g&s or by loaning it to others, who spend it. Result:
- § But supply of goods

(Other things happen in the short run, which we will study in later chapters.)

	1
Real vs. Nominal Variables	
§ Nominal variables	
Francisco nominal CDD	
Examples: nominal GDP, nominal interest rate (rate of return measured in \$) nominal wage (\$ per hour worked)	
§ Real variables	
Examples: real GDP, real interest rate (measured in output) real wage (measured in output)	
13	
B 1 1 1 1 1 1 1 1 1 1 1 1 1 1 1 1 1 1 1	
Real vs. Nominal Variables Prices are normally measured in terms of money.	
§ Price of a compact disc: \$15/cd	
§ Price of a pepperoni pizza: \$10/pizza A relative price	
§ Relative price of CDs in terms of pizza:	
Relative prices are measured in, so they are real variables.	
14	
	1
Real vs. Nominal Wage	
An important relative price is the real wage:	
W = nominal wage = price of labor, e.g., \$15/hour	
P = price level = price of g&s, e.g., \$5/unit of output	
Real wage is the price of labor relative to the price of output:	
15	

The Classical Dichotomy	
§ Classical dichotomy:	
§ Hume and the classical economists suggested	
§ If central bank doubles the money supply,	
Hume & classical thinkers contend	
§ all nominal variables	
§ all real variables	
16	
The Neutrality of Money § Monetary neutrality:	
§ Doubling money supply causes all nominal prices to double; what happens to relative prices?	
§ Initially, relative price of cd in terms of pizza is	
$\frac{\text{price of cd}}{\text{price of pizza}} = \frac{\$15/\text{cd}}{\$10/\text{pizza}} = 1.5 \text{ pizzas per cd}$	
§ After nominal prices double,	
price of cd = /cd = pizzas per cd	
price of pizza /pizza	
·	
The Neutrality of Money	
§ Similarly, the real wage <i>W/P</i>	
§ quantity of labor supplied	
§ quantity of labor demanded	
§ total employment of labor § The same applies to employment of capital and	
other resources.	
§ Since employment of all resources is, total output is also unchanged by the money supply.	
18	

The Neutrality of Money

- § Most economists believe the classical dichotomy and neutrality of money describe the economy in the long run.
- § In later chapters, we will see that monetary changes can have important short-run effects on real variables.

19

The Velocity of Money

- § Velocity of money:
- § Notation:

 $P \times Y = nominal GDP$

= (price level) x (real GDP)

M = money supply

V = velocity

§ Velocity formula:

20

The Velocity of Money

Example with one good: pizza. In 2012,

Y = real GDP = 3000 pizzas


P = price level = price of pizza = \$10

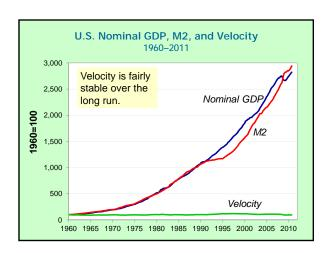
Px Y = nominal GDP = value of pizzas = \$30,000

M = money supply = \$10,000

V = velocity =

ACTIVE LEARNING 1 Exercise One good: corn. The economy has enough labor, capital, and land to produce Y = 800 bushels of corn. V is constant. In 2008, MS = \$2000, P = \$5/bushel. Compute nominal GDP and velocity in 2008.





	-
The Quantity Equation	
Velocity formula: $V = \frac{P \times Y}{M}$	
§ Multiply both sides of formula by M:	
§ Called the quantity equation	
25	
	<u> </u>
	1
The Quantity Theory in 5 Steps	
Start with quantity equation: $\mathbf{M} \times \mathbf{V} = \mathbf{P} \times \mathbf{Y}$	
1. V is stable.	
2. So, a change in M causes	
3. A change in <i>M</i>	
money is neutral,	
Y is determined by	
4. So, P changes by	
5. Rapid money supply growth causes rapid inflation.	
26	
active learning $ 2 $	
Exercise	
One good: corn. The economy has enough labor,	
capital, and land to produce Y = 800 bushels of corn. V is constant. In 2008, MS = \$2000, P = \$5/bushel.	
For 2009, the Fed increases MS by 5%, to \$2100.	
a. Compute the 2009 values of nominal GDP and P. Compute the inflation rate for 2008–2009.	
b. Suppose tech. progress causes Y to increase to	
824 in 2009. Compute 2008–2009 inflation rate.	

ACTIVE LEARNING 2 Answers	
ACTIVE LEARNING 2	
Summary and Lessons about the Quantity Theory of Money	
§ If real GDP is constant, then	
§ If real GDP is growing, then	
§ The bottom line:	
§ Economic growth increases # of transactions.	
ů	
Hyperinflation	
§ Hyperinflation is generally defined as	
§ Recall one of the Ten Principles from Chapter 1: Prices rise when the government	
prints too much money.	
§	
31	

Hyperinflation in Zimbabwe

Large govt budget deficits led to the creation of large quantities of money and high inflation rates.

TOILET PAPER ON LY
TO BE USED IN THIS TOILET
NO CARDBOARD
NO CLOTH
NO ZIM DOLLARS
NO NEWSPAPER

date	Zim\$ per US\$
Aug 2007	245
Apr 2008	29,401
May 2008	207,209,688
June 2008	4,470,828,401
July 2008	26,421,447,043
Feb 2009	37,410,030
Sept 2009	355

Sign posted in public restroom

32

The Inflation Tax

- § When tax revenue is inadequate and ability to borrow is limited, govt may print money to pay for its spending.
- § Almost all hyperinflations start this way.
- § inflation tax:
- § In the U.S., the inflation tax today accounts for less than 3% of total revenue.

33

The Fisher Effect

- § Rearrange the definition of the real interest rate:
- § The real interest rate is determined by saving & investment in the loanable funds market.

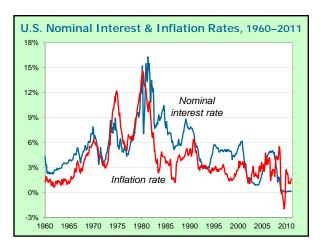
8

§ So, this equation shows how the nominal interest rate is determined.

The Fisher Effect

- § In the long run, money is neutral, so a change in the money growth rate affects the inflation rate but not the real interest rate.
- § So, the nominal interest rate
- § This relationship is called the **Fisher effect** after Irving Fisher, who studied it.

35



The Fisher Effect & the Inflation Tax

Nominal interest rate = Inflation rate + Real interest rate

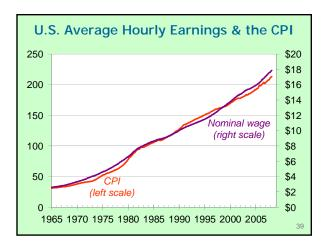
- § The inflation tax applies to people's holdings of money, not their holdings of wealth.
- § The Fisher effect: an increase in inflation causes an equal increase in the nominal interest rate, so the real interest rate (on wealth) is unchanged.

The Costs of Inflation

§ The inflation fallacy:

- § But inflation is a general increase in prices of the things people buy and
- § In the long run,

8



The Costs of Inflation

- § Shoeleather costs: the resources wasted when inflation encourages people to reduce their money holdings
- § Menu costs:

The Costs of Inflation

- § Misallocation of resources from relative-price variability: Firms don't all raise prices at the same time, so relative prices can vary... which distorts the allocation of resources.
- § Confusion & inconvenience: Inflation changes the yardstick we use to measure transactions. Complicates long-range planning and the comparison of dollar amounts over time.

41

The Costs of Inflation

§ Tax distortions:

42

ACTIVE LEARNING 3 Tax distortions

You deposit \$1000 in the bank for one year.

CASE 1: inflation = 0%, nom. interest rate = 10% **CASE 2**: inflation = 10%, nom. interest rate = 20%

a. In which case does the real value of your deposit grow the most?

Assume the tax rate is 25%.

- **b.** In which case do you pay the most taxes?
- c. Compute the after-tax nominal interest rate, then subtract inflation to get the after-tax real interest rate for both cases.

ACTIVE LEARNING 3 Answers	
Alloword	
A Special Cost of Unexpected Inflation	
§ Arbitrary redistributions of wealth Higher-than-expected inflation	
Debtors get to repay their debt with dollars that aren't worth as much.	
Lower-than-expected inflation	
High inflation	
So, these arbitrary redistributions are frequent when inflation is high.	
48	
The Costs of Inflation § All these costs are quite high for economies	
experiencing hyperinflation.	
§ For economies with low inflation (< 10% per year), these costs are probably much smaller,	
though their exact size is open to debate.	

CONCLUSION § This chapter explains one of the Ten Principles of economics:	
Prices rise when the govt prints too much money.	
§ We saw that	
§ In later chapters, we will see that money has important effects in the short run on real	
variables like output and employment.	