

BAD() TYPOGR APHY ENERYS WHERE

GOOD TYPOGRAPHY IS INVISIBLE / BAD TYPOGRAPHY IS EVERYWHERE

What is Typography?

The art and technique of arranging type to make written language readable and appealing.

It involves selecting typefaces, point size, line length, line-spacing (leading), letter-spacing (tracking), and adjusting the space within letters pairs (kerning).







SKYFALL

AGET A RECORD EN PROMICION PARM DATE CARE E UN EGANES AUMS DIO 007 " IN STREEL

ATTE ARGED HAIF BANDS HARRE BAND FARRE HAIFE WAS ERRE HAIF WAS HAIFE H

NOVEMBER 9



Typography Is Everywhere

Type is a component of design that's ever-present in the world around us. Road signs, magazine covers, posters, TV ads, film, etc.



Is it a font or a typeface?

Typeface

Is a set of typographical symbols and characters. It's the letters, numbers, and other characters that let us put words on paper (or screen)

A typeface is a family of fonts

(e.g. Helvetica Regular, Helvetica Italic, Helvetica Bold, Helvetica Black)

Font

Is basically a complete character set within a typeface, often of a particular size and style

A font is one weight or style within a typeface family

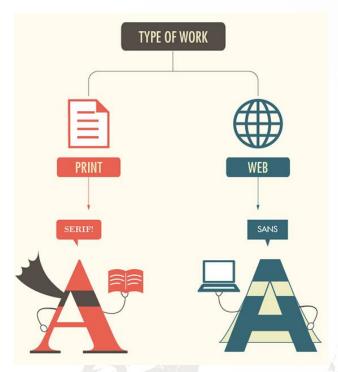
(e.g. Helvetica Regular)

"Font" and "typeface" are not interchangeable.

Classifications:

There are **different ways to classify typefaces** and type families.





Serif typefaces have small strokes/stems attached to the main strokes of characters. Serif typefaces are most often used for body copy in print documents, as well as for both body text and headlines online.

Sans Serifs typefaces on the other hand, lack serif details on characters. They are often more modern in appearance than serifs.

SERIF

Old Style / Humanist: Times New Roman, Garamond

Transitional: Baskerville

Modern: Bodoni

Slab Serif: Rockwell, Blackoak std

SAN SERIF

Grotesque: Franklin Gothic

Transitional/ Neo Grotesque: Helvetica

Humanist: Tahoma, Gill Sans

Geometric: Futura

SCRIPT (formal & Casual): Edwardian Script, Brush Script 87

DECORATIVE ROSEWOOD, STENCIL

ORNAMENT Σψμβολ, ♦ Η ■ 1/2 ↔

...SPACING

Kerning:

The space between two letters

Tracking:

The space between words

Leading:

The vertical spacing between lines of text



No tracking

BATTLE | BATTLE

Custom tracking

Remember in high school when double-space your essays?


12pt leading

Remember in high school when double-space your essays? Well, the terms "single-space" and "double-space" can also be called "leading," which is the distance between the baselines.

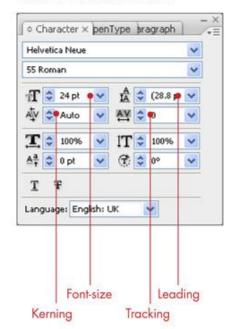
30pt leading

Working with Typography in Photoshop and Illustrator

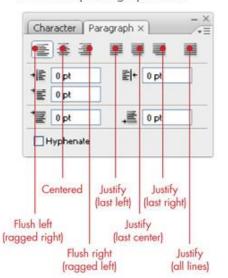




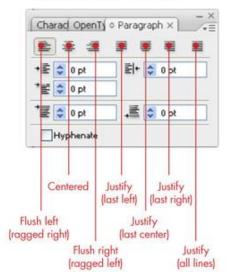
Illustrator Character Panel

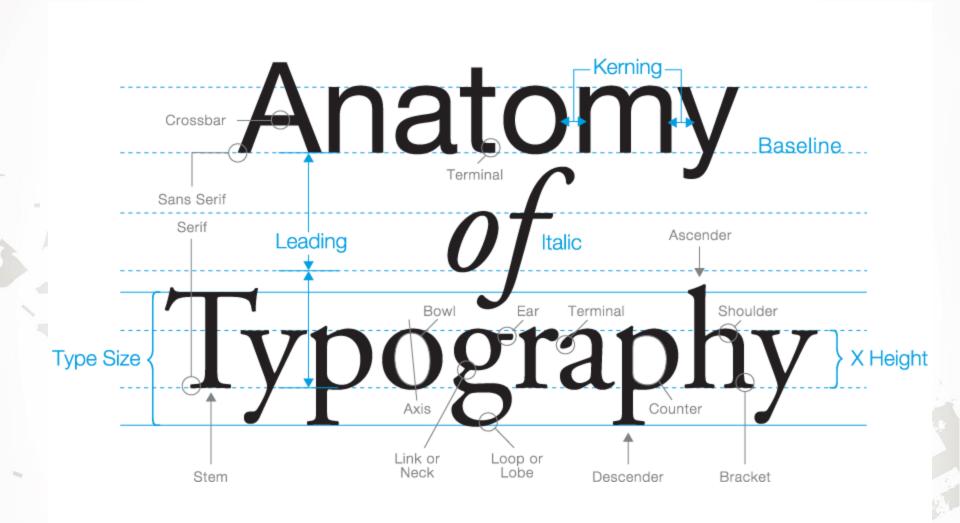


Photoshop Paragraph Panel



Illustrator Paragraph Panel





Fonts Designers love to hate... due to popularity, ugliness, or both.

COMIC

Ruining PowerPoint presentations since 1994.

LOVE
TO HATE

Creative

Papyrus

That faux Egyptian look is SO in right now.

LOVE
TO HATE

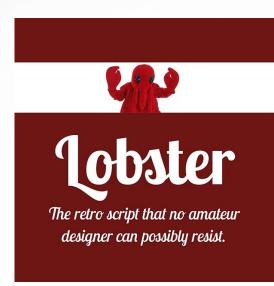
Creative

Brush Script

CUPZ

Pivaldi


Courier

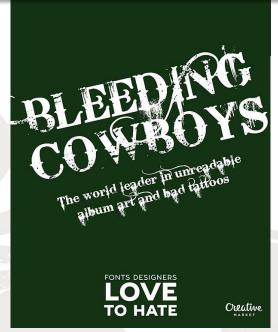




HODO The Dukes of Hazzard

The Dukes of Hazzard called, they want their font back.





Times New Roman

Nothing says "high school English paper" quite like Times New Roman

FONTS DESIGNERS
LOVE
TO HATE

Creative

Arial

Helvetica's weird, ugly cousin

LOVE
TO HATE



Helvetica

Ubiquity breeds contempt

LOVE
TO HATE



Howto piss off our designer friends and give thema migraine.

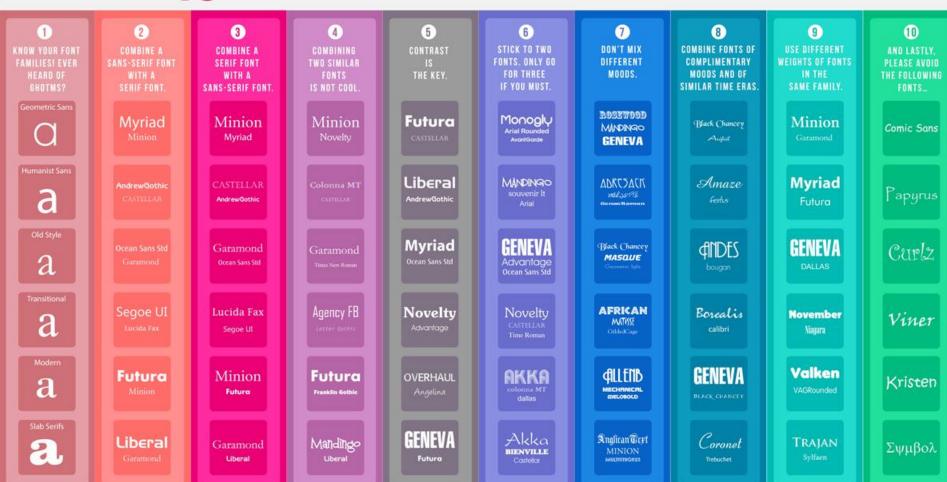
Quick Note:



source: http://www.buzzfeed.com/sludgepunkslimeharpy/things-that-make-graphic-designers-cringe-82dk#.cbbvMnL9

Zag

THE 10 COMMANDMENTS OF TYPOGRAPHY



on Designmentic

Image source: http://visual.ly/10-commandments-typography

Quick Tips:

Pay attention to tiny details: This can make the difference between graphic design work that is just acceptable or really good.

Make it legible: There is more to it than just choosing fonts and making copy look good It also makes layouts look good in an aesthetic way.

Keep learning more: Once you have these basics You can find lots of good quality typographic material online to help you learn more and improve your typography skills.

Explore typography as Art: Never feel you have to be confined by the structure of existing fonts. Expand on the font shapes to suit your needs. Try adding swirls, texture, blotches, spats, and anything else you can think of to spice up the look of the type.

Be Inspired!



Image source: http://paultheillustrator.deviantart.com/art/Times-Type-Factory-130458605




Image source: http://www.cssdesignawards.com/articles/50-ultra-creative-typographic-poster-designs/49/

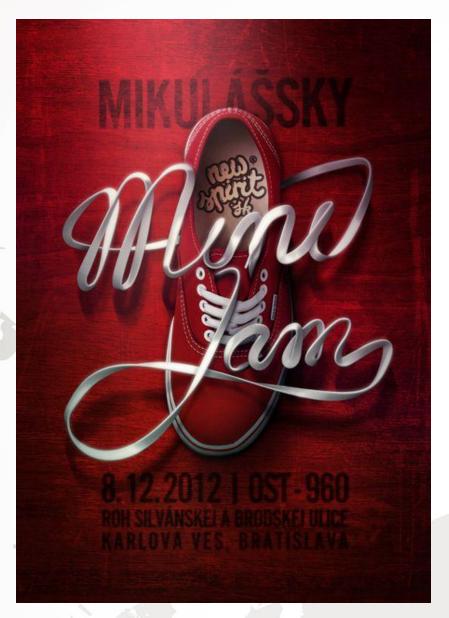




Image source: http://designshack.net/articles/inspiration/typographic-posters-100-stunning-examples/







Image source: http://www.fromupnorth.com/best-typography-of-2014/






Image source: http://gcore.deviantart.com/art/Death-by-Typography-46884415



Sources:

http://designshack.net/articles/typography/8-rules-for-creating-effective-typography/ http://www.noupe.com/essentials/icons-fonts/a-crash-course-in-typography-the-basics-of-type.html http://www.urbanfonts.com/blog/2013/02/serif-vs-sans-the-final-battle/ http://designinstruct.com/tools-basics/the-basics-of-typography/ http://design.tutsplus.com/articles/a-20-minute-intro-to-typography-basics--psd-3326